

FACULTAD DE CIENCIAS EMPRESARIALES Y ECONOMIA

Serie de documentos de trabajo del Departamento de Economía / Department of Economics Working Papers Series

JUSTIFICATION OF PHYSICAL AND VERBAL AGGRESSION IN URUGUAYAN CHILDREN AND ADOLESCENTS

Natalia E. Fares Universidad Complutense de Madrid (UCM), (Spain). <u>natfares@hotmail.com</u>

J. Martin Ramirez Universidad Complutense de Madrid (UCM), (Spain) Visiting Fellow, Hoover Institution on War, Revolution and Peace, Stanford University (USA) <u>mramirez@med.ucm.es</u>

> José María Cabrera Departamento de Economía Facultad de Ciencias Empresariales y Economía Universidad de Montevideo jmcabrera@um.edu.uy

> Fernando Salas Departamento de Humanidades Facultad de Ciencias Empresariales y Economía Universidad de Montevideo <u>fsalas@um.edu.uy</u>

Working paper UM_CEE_2011-02 http://www.um.edu.uy/cee/investigaciones/

The working papers of the Department of Economics, Universidad de Montevideo are circulated for discussion and comment purposes. They have not been peer reviewed nor been subject to the review by the University's staff.

© 2011 by Natalia E. Fares, J. Martin Ramirez, José María Cabrera and Fernando Salas. All rights reserved. Short sections of text, not to exceed two paragraphs, may be quoted without explicit permission provided that full credit, including © notice, is given to the source.

Justification of Physical and Verbal Aggression in Uruguayan Children and Adolescents

Natalia E Fares*, J Martin Ramirez**, José M Cabrera***, Fernanda Lozano****, Fernando Salas****

This version: April 26Th, 2011

*Sociopsychobiology of Aggression Research Group, Psychobiology Department & Institute for Biofunctional Studies, Universidad Complutense de Madrid (UCM), (Spain). natfares@hotmail.com

**Sociopsychobiology of Aggression Research Group, Psychobiology Department & Institute for Biofunctional Studies, Universidad Complutense de Madrid (UCM), (Spain) & Visiting Fellow, Hoover Institution on War, Revolution and Peace, Stanford University (USA). mramirez@med.ucm.es

***Economics Department, Universidad de Montevideo (UM), (Uruguay). jmcabrera@um.edu.uy

****Legal Medicine Department, Universidad de la República (UDELAR), Violence, Abuse & Maltreatment Primary Attention, State Health Service Administration (RAP-ASSE), (Uruguay). fernandalozano@adinet.com.uy

*****Humanities Department, Universidad de Montevideo (UM), (Uruguay). fsalas@um.edu.uy

ABSTRACT

This study examines the justification of aggressive acts in Uruguayan children and adolescents in different social situations as a function of age and sex, as well as the effect of differences in socioeconomic status on justification. A total of 663 participants aged 8 to 21 completed a self-report questionnaire designed to measure the justification of eight aggressive acts in six social situations. The results showed that adolescents justified both physical and verbal aggression more easily than children in a wide range of situations. As expected, boys justified physical aggression more easily than girls; however, no differences appeared in regard to verbal aggression. Unexpectedly, no statistically important differences were found in the justification of aggression related to the socioeconomic status of the participants. These findings are discussed in terms of previous studies from other cultures, in the hope of contributing to a deeper knowledge of the complex phenomenon of aggression.

KEY WORDS: aggression, age, sex, socioeconomic status.

RUNNING TITLE: Justification of aggression in Uruguayans.

1. INTRODUCTION

Aggression is a complex concept with multiple aspects. It may be instigated by an overlap of different psychobiological or endogenous circumstances, such as sex or age, and exogenous ones, such as cultural and social factors or situational contingencies [1-2].

O'Connor et al. [3] argued that only a few studies have focused on the age differences in aggression research. Many studies have shown the lowest level of aggression at older ages. In many societies crimes and violence decrease with age, irrespective of the absolute level of violent acts in a particular place [4]. Explanations range from Quetelet's [5] emphasis on declining physical strength (peak of both strength and inter-male homicides between 25-30 years of age) and 'passion' to Wilson's et al. [6] view that aggression among young men represents reproductive competition arising from sexual selection. Also, a more cautious evaluation of risk and benefit develops gradually with age. Thus, when children arrive to adolescence, they are used to developing sophisticated cognitive and social skills and these begin to acquire more subtle and complex forms. These skills might help them to cope with social difficulties, engaging in fewer conflicts and resolving them more pro-socially. For this reason, Björkvist et al. [7] argued that young children who lack verbal skills are likely to use physical aggression -such as hitting, pushing, and kicking- until their verbal abilities develop; then, verbal means of aggression tend to replace physical ones whenever possible, because they are less dangerous than using psychical aggression. Furthermore, Toldos [8-9] indicated that younger adolescents (14-15 years old) rated higher than older (16-17 years old) in all types of violence. Therefore, the development of aggression may be represented as a curve in adolescence, descending only towards the end of this stage. For instance, a peak was found at the age of fourteen for physical aggression [10 -12], and at age 11 for indirect aggression [7], [12-13]. On the basis of past research and the theoretical considerations discussed earlier, it was predicted that physical aggression would be considered to be more acceptable by children.

Another goal of this study was to replicate some of the earlier data analysing the effect of sex in the justification of aggression. Previous studies also suggested that males are usually more aggressive than females, but with a considerable variability in the following aspects: (1) the magnitude of sex differences, (2) whether a statistically significant sex difference exists, (3) the type of aggression studied, (4) the direction of the sex difference [14-15], and (5) the social representation of aggression: men tend to hold an instrumental representation of aggression (imposing control), whereas women usually have an expressive representation of it (loosing self-control) [16-18]. Also, males presented higher levels of justification than females did in different combinations of severe aggressive acts and justifying situations [19-22]. A previous study with Spanish University students showed that while boys reported more physical aggression and hostility than girls, the latter preferred verbal aggressive strategies [20-21]. Another study with Spanish adolescents indicated that boys justified gender violence more easily as an emotional reaction or a demonstration of power [8-9]. Moreover, several studies have demonstrated that girls from different cultures justified the indirect forms of aggression more easily: for instance, in Finland [7], in Australia [23], in Spain and in Japan [24]. In a quite recent paper Schober *et al.* [25] have

suggested the existence of a new subcategory of aggression, denominated direct non-verbal aggression, predominant in females; and, after redefining indirect aggression in a strict way (wherein the aggressors hide their identities), they consequently correct the above-mentioned considerations about more indirect aggression in females, concluding that no sex differences were found in adult indirect aggression, as it has also been previously stated by other colleagues [26-28]. Thus, girls preferred to express anger and pursue social goals in ways that may prominently feature social aggression rather than physical aggression and other overt expressions of anger. Since females are physically weaker than males in the majority of cases, they may learn to avoid physical aggression for all the situations, because verbal strategies create distance between the opponents and they are less dangerous than physical ones. It was also predicted that boys consider aggression to be more acceptable in a wider range of situations than girls would.

In addition, we examined the effects of the socioeconomic status, as well as the analysis to its eventual interaction with sex and age in the justification of aggression. A previous study in Spain showed that students from a medium-low socioeconomic status attending public non-religious high schools and students of private religious institutions of medium-upper socioeconomic status justified gender aggression and sexism more easily than their counterparts from private religious schools of a mediumlow socioeconomic status [8-9]. In the present study in Uruguay, students of public schools -usually from a lower-medium socioeconomic status- were compared with students of private schools -usually from a medium-upper socioeconomic status. Although Latin American societies have changed in response to urbanisation, democracy, economic reform and globalisation, they still show an inequitable socioeconomic distribution in comparison to other developed Western countries. Also, income distribution has remained the most inequitable of any continent [29]. Whereas in Europe are usually four poor children for each adult in the same economical level, in Uruguay the rate shows more than twice as much (9 poor children for each poor adult) [30]. Therefore, it was expected that private school students of an upper socioeconomic status would score higher than public school students in the justification of aggression, especially in situations of "protecting own property and reputation", presuming that the latter may have grown up with less sense of private property, given by their poor economic situation.

2. METHOD

Subjects

Six hundred and sixty-three Uruguayans (51.73% females; 48.26% males), aged 8 to 21 (Mean=14.66, Standard Deviation=2.74), from two primary schools and two high schools in Montevideo (1,340,273 inhabitants) [31] participated in this study. They were grouped in two age cohorts: 205 children (primary school students) aged 8 to 14 (M=10.94, SD=1), and 458 adolescents (high school students) aged 13 to 21 (M=16.33, SD=1.2) (see: Table 1). The overlap of the two age groups is owe to several cases of primary school children who are older than 13 years old because of repeating or missing school years.

The selection of the sample was controlled by three criteria: the level of education (primary vs. high school), the type of education (public vs. private) and the socioeconomic status (low-medium vs. medium-upper). Although children and adolescents were not asked to provide specific information about their parents' level of income, the average income in neighbourhoods of students attending public institutions showed to be lower than in the private system. The monthly average per capita income (salary, transfers from the government, rents and others) of households in the neighbourhoods of public school students from this sample is approximately 327 US\$, whereas in neighbourhoods where students attended private schools, it is 3.5 times higher (approximately 1,138 US\$) [31].

Table 1

		Children (primary school students)							Adolescents (high school students)					
	Total sample	Total	S	ex	Socioeco	onomic status	Total	S	ex	Socioeco	nomic status			
		Total	Boys	Girls	Lower	Upper	Total	Boys	Girls	Lower	Upper			
Age	14.66	10.94	10.98	10.90	11.05	10.79	16.33	16.33	16.32	16.65	16.01			
SD	2.74	1.00	1.04	0.97	1.14	0.75	1.20	1.23	1.17	1.29	0.99			
Oldest	21	14	14	14	14	12	21	21	21	21	19			
Youngest	8	8	8	8	8	9	13	13	14	14	13			
Observations	663	31%	52%	48%	58%	42%	69%	47%	53%	50%	50%			

Instrument

The self-report questionnaire entitled CAMA (Cuestionario sobre Actitudes Morales sobre Agresión or Questionnaire on Moral Attitudes towards Aggression) [21], [32], adapted from the original version by Lagerspetz & Westman [33], was applied. This instrument has been used in application to populations from a wide range of cultures all over the world aged 12 to 90 [1], [34-42]. Participants were asked to respond whether or not they would justify eight kinds of aggressive acts that could take place in six different social situations. A dichotomous format ('Yes' and 'No') was used for all items (see: Appendix A).

Procedure and ethical aspects

After consent from the participants and their parents was obtained, the questionnaire was distributed by the researcher to the students, allowing a 30-minute period, approximately, to fill it out in a single session, with the permission of their teachers. The students and their families were informed that this anonymous and voluntary questionnaire dealt with opinions about a series of behaviours and that they would not be penalized in any way if they chose not to respond. Even so, the participants were asked to make an effort and mark all the items. A cover letter explaining the objectives of the study and requesting demographic information about the respondent such as age, sex, educational level and neighbourhood was attached.

Variables and analysis

Three independent variables were considered: sex, age and socioeconomic status. The dependent variables -8 aggressive acts in 6 social situations- are specified in Appendix A. The aggressive acts were grouped in two active categories (verbal and physical) and passive aggression. Only the acts of active

aggression has been analysed in the present paper. Verbal aggression was defined by the sum of the positive answers to the justification of: "shouting angrily", "being ironical" and "threatening"; Physical aggression was a variable constructed with the sum of the positive answers to the justification of: "killing", "using torture" and "hitting". First, a graphic analysis was done. Then, in order to analyse the interaction of the three variables mentioned on the justification of aggression, a formal statistical analysis based on Ordinary Least Squares regressions was performed. This method allowed the isolation of the effects of age, sex and socioeconomic status. For example, the following was observed: (i) a tendency to justify the use of verbal aggressive acts more easily in older students and (ii) an older average age in students of public institutions than their peers in private ones (maybe it was due to a high level of grade failure or retention in the public sector). Therefore, using both (i) and (ii), there was a mixed effect on the justification of aggressive acts, when comparing students from private vs. public institutions and different ages. Also, a formal regression analysis allowed the separation of these mixed effects and it determined when statistically important differences appeared.

3.1 Validation of the Moral Attitude toward Aggression Questionnaire (CAMA)

An evaluation of the internal consistency (or reliability) of the psychometric parameters of the instrument was made. This statistic was related to the consistency of the scales constructed: eight, one for each act ("being ironical", "threatening", "killing", etc.). For example, the scale named "justification of being ironical" is the sum of the answer (yes=1) to the question "In your opinion, is "being ironical" justifiable/admissible, or not, in case of each of the 6 situations analysed: "self-defence", "for protecting another person", etc. Table 2 shows Cronbach's Alpha for the eight scales, one for each aggressive act: it was higher than 0.70 in all the cases (satisfactory), except in the "justification of using torture" (0.53).

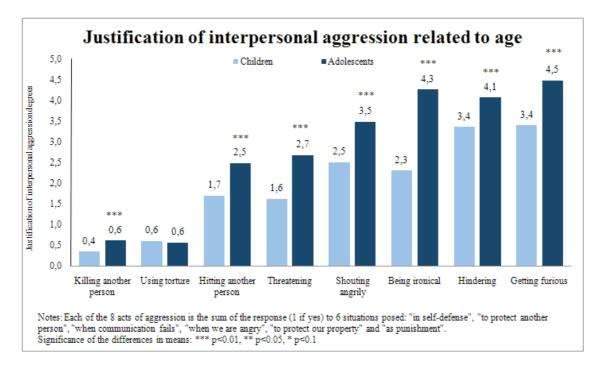
Table 2

CAMA Questionnaire		Cronbach's Alpha
	Using torture	0.53
	Killing	0.71
	Threatening	0.75
Acts	Hindering	0.76
Acts	Being ironical	0.8
	Hitting	0.81
	Getting furious	0.83
	Shouting angrily	0.84

3.2 Justification of interpersonal aggression related to age

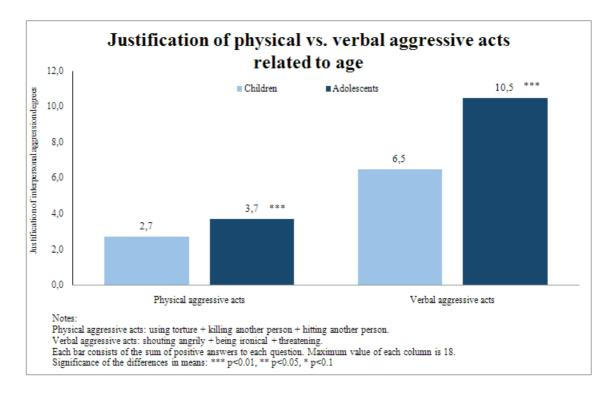
Both Uruguayan populations –children and adolescents– showed a lower acceptance of physical and drastic forms of aggression ("killing", "using torture") than verbal and passive forms: "getting furious", "being ironical", "hindering", "shouting angrily". The justification of aggression was significantly higher in adolescents than in children at the 1% level (both sexes) (see: Graph 1).





In adolescents, the justification of physical aggression is 1.37 times higher than in children (3.7 vs. 2.7), while the justification of verbal aggressive acts is 1.62 times higher (10.5 vs. 6.5) (see: Graph 2).

Graph 2



Adolescents justified the act "being ironical" more easily (p<0.01, t=31), whereas the lowest differences were shown in the justification of "hindering" (p<0.05, t=3) and "using torture" (p>0.1, t=-0.2), with no statistically significant differences (see: Table 3).

Table 3

Being ironical Threatening Hindering Using torture Shouting angrily another person Getting furious another person aggressive acts aggressi		(1)	(2)	(3)	(4)	(5)	(6)	(7)	(8)	(9)	(10)
31.207 20.699 3.013 -0.245 8.234 14.524 6.511 12.448 24.579 23.5 [0.062] [0.052] [0.242] [0.048] [0.119] [0.059] [0.167] [0.024] [0.047] [0.1 Observations 657 662 663	VARIABLES	Being ironical	Threatening	Hindering	Using torture		another		another	aggressive	Verbal aggresive acts
[0.062] [0.252] [0.242] [0.048] [0.119] [0.059] [0.167] [0.024] [0.047] [0.1 Observations 657 662 663 663 663 663 663 663 663 663 663 663 663 663 663 663 663 653 663 </td <td>Adolescent</td> <td>1.946***</td> <td>1.086***</td> <td>0.729**</td> <td>-0.012</td> <td>0.980***</td> <td>0.864***</td> <td>1.086***</td> <td>0.304***</td> <td>1.157***</td> <td>4.030***</td>	Adolescent	1.946***	1.086***	0.729**	-0.012	0.980***	0.864***	1.086***	0.304***	1.157***	4.030***
Observations 657 662 663 <t< td=""><td></td><td>31.207</td><td>20.699</td><td>3.013</td><td>-0.245</td><td>8.234</td><td>14.524</td><td>6.511</td><td>12.448</td><td>24.579</td><td>23.970</td></t<>		31.207	20.699	3.013	-0.245	8.234	14.524	6.511	12.448	24.579	23.970
R-squared 0.199 0.123 0.034 0.038 0.081 0.146 0.067 0.074 0.136 0.14 Notes:		[0.062]	[0.052]	[0.242]	[0.048]	[0.119]	[0.059]	[0.167]	[0.024]	[0.047]	[0.168]
Notes:	Observations	657	662	663	663	663	663	663	663	663	657
	R-squared	0.199	0.123	0.034	0.038	0.081	0.146	0.067	0.074	0.136	0.169
Results are from 8 regressions of the form: $act_i = constant + b_1 female + b_2 adolescent + b_3 upper socioeconomic status_i + e_i = constant + b_1 female + b_2 adolescent + b_3 upper socioeconomic status_i + e_i = constant + b_1 female + b_2 adolescent + b_3 upper socioeconomic status_i + e_i = constant + b_1 female + b_2 adolescent + b_3 upper socioeconomic status_i + e_i = constant + b_1 female + b_2 adolescent + b_3 upper socioeconomic status_i + e_i = constant + b_1 female + b_2 adolescent + b_3 upper socioeconomic status_i + e_i = constant + b_1 female + b_2 adolescent + b_3 upper socioeconomic status_i + e_i = constant + b_1 female + b_2 adolescent + b_3 upper socioeconomic status_i + e_i = constant + b_1 female + b_2 adolescent + b_3 upper socioeconomic status_i + e_i = constant + b_1 female + b_2 adolescent + b_3 upper socioeconomic status_i + e_i = constant + b_1 female + b_2 adolescent + b_3 upper socioeconomic status_i + e_i = constant + b_1 female + b_2 adolescent + b_3 upper socioeconomic status_i + e_i = constant + b_1 female + b_2 adolescent + b_3 upper socioeconomic status_i + e_i = constant + b_1 female + b_2 adolescent + b_3 upper socioeconomic status_i + e_i = constant + b_1 female + b_2 adolescent + b_3 upper socioeconomic status_i + e_i = constant + b_1 female + b_2 adolescent + b_3 upper socioeconomic status_i + e_i = constant + constant $	Notes:										
	Results are from	8 regressions of th	ne form: act _i = c	onstant + b ₁ f	emale + b ₂ adole:	scent + b3 upp	er socioeconon	nic status _i + e _i			
Columns 1 to 8: each aggressive act is constructed by the sum of the answer (1 if the answer was 'ves') to each of the different social situations.	Columns 1 to 8: e	ach aggressive ac	t is constructed	t by the sum o	of the answer (1 it	the answer w	as 'ves') to each	of the differen	it social situati	ons	

"Adolescent" denotes the coefficient of a dummy variable taking the value of 1 in the case of an adolescent. Thus, it shows the difference between children and adolescents in the probability of justifying each one of the 8 agressive acts. If the coefficient is positive (and statistically different from zero), then adolescents justify more easily the specific act being studied.

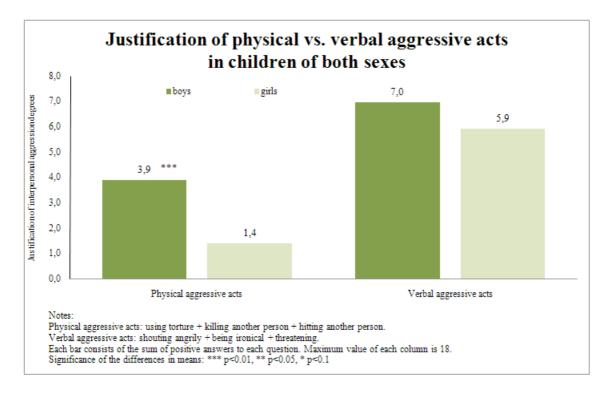
Controls also include sex, socioeconomic status and a constant term.

t-values under the coefficients. Standard errors appear in brackets and are robust to heteroscedasticity and clustered in 5 institutions. Significance of the coefficients: *** p<0.01, ** p<0.05, * p<0.1

3.3 Justification of interpersonal aggression between both sexes

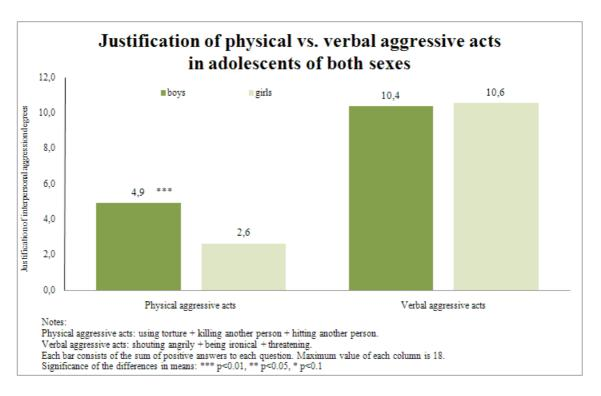
Some differences in the approval of aggression were observed between both sexes. In children, boys scored higher than girls in both physical and verbal aggression. But whereas girls showed a 66% lower justification of physical aggression than boys (significant at the 1% level), in the case of verbal aggressive acts, although girls still scored lower than boys, the difference was not statistically significant (7.0 vs. 5.9) (see: Graph 3).





Among adolescents, boys have shown a higher level of justification than girls for physical aggressive acts, but no significant differences were found related to verbal aggressive acts, although girls scored slightly higher than boys for verbal violence (see: Graph 4).





A regression analysis confirmed that, even controlling age and socioeconomic status, girls justified all physical aggressive acts less than boys (p<0.01, t=-16,7) (see: Table 4, column 9), being the biggest significant difference when "hitting another person". However, no statistical differences emerged in the justification of verbal aggressive acts (p>0.1, t=-0.4) (see: Table 4, column 10). Also, girls justified "shouting angrily" more easily (p<0.05, t=2,99) and "threatening" (p<0.01, t=-9.6) less than boys.

Table 4

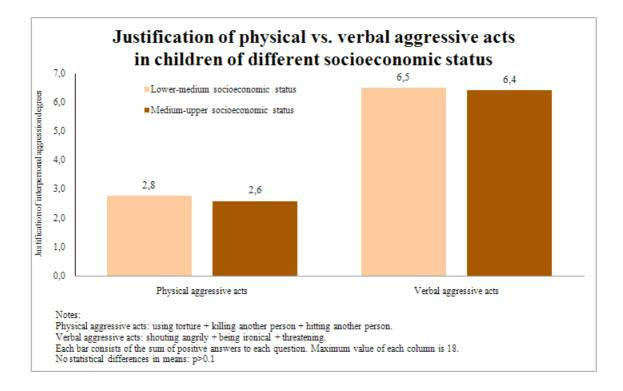
				Justificatio	n of aggressiv	e acts				
	(1)	(2)	(3)	(4)	(5)	(6)	(7)	(8)	(9)	(10)
VARIABLES	Being ironical	Threatening	Hindering	Using torture	Shouting angrily	Hitting another person	Getting furious	Killing another person	Physical aggressive acts	Verbal aggresive acts
Female	-0.103	-0.812***	-0.084	-0.479***	0.717**	-1.337***	-0.207	-0.539***	-2.355***	-0.197
	-0.508	-9.578	-1.053	-9.710	2.985	-17.137	-1.973	-5.771	-16.720	-0.471
	[0.203]	[0.085]	[0.080]	[0.049]	[0.240]	[0.078]	[0.105]	[0.093]	[0.141]	[0.418]
Observations	657	662	663	663	663	663	663	663	663	657
R-squared	0.199	0.123	0.034	0.038	0.081	0.146	0.067	0.074	0.136	0.169
	8 regressions of th ach aggressive ac			-					ons.	
"Female" denote	summary of the ac s the coefficient of ne of the 8 aggres	f a dummy varia	able taking the	value of 1 in cas	e of a girl. Th	is, it shows the		-		-
Controls also inc	lude being adoles	cent, socioecor	nomic status a	nd a constant ter	m.					

t-values under the coefficients. Standard errors appear in brackets and are robust to heteroscedasticity and clustered in 5 institutions. Significance of the coefficients: *** p<0.01, ** p<0.05, * p<0.1

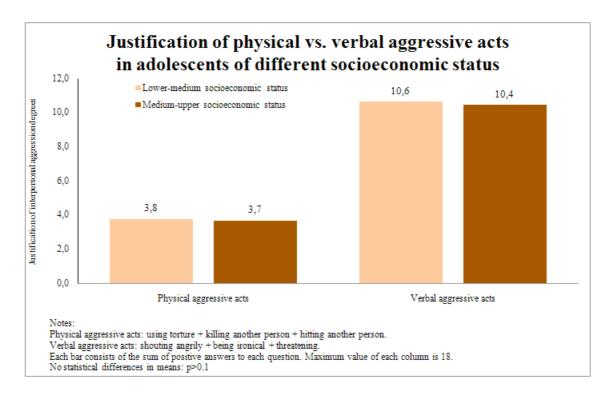
3.4 Justification of interpersonal aggression related to socioeconomic status

Results showed no major differences in the justification of any type of aggression between students of public and private schools in children or in adolescents (see: Graphs 5 and 6).









An interesting difference was observed in relation to the verbal aggressive acts: students of a lower-medium socioeconomic status tended to justify more easily emotional acts, such as "shouting

angrily" (p<0.01, t=-11.2), whereas students of an upper socioeconomic status justified milder acts such as "being ironical" (p<0.05, t=4.5) and "threatening" (p<0.05, t=2.8) more easily (see: Table 5).

Table 5

Justification of aggressive acts										
	(1)	(2)	(3)	(4)	(5)	(6)	(7)	(8)	(9)	(10)
	Being ironical	Threatening	Hindering	Using torture	Shouting	Hitting another	Getting	Killing another	Physical aggressive	Verbal aggresive
VARIABLES					anginy	person	Tuilous	person	acts	acts
Medium-upper	0.210**	0.190**	-0.171	-0.053	-0.478***	-0.052	0.123	-0.013	-0.118	-0.080
socioeconomic	4.489	2.811	-0.860	-1.531	-11.236	-0.841	0.854	-0.624	-1.407	-0.747
status	[0.047]	[0.067]	[0.199]	[0.035]	[0.043]	[0.062]	[0.144]	[0.021]	[0.084]	[0.107]
Observations	657	662	663	663	663	663	663	663	663	657
R-squared	0.199	0.123	0.034	0.038	0.081	0.146	0.067	0.074	0.136	0.169

Notes:

 $Results are from \ \$ regressions \ of the form: act_i = constant + b_1 \ female + b_2 \ adolescent + b_3 \ medium-upper socioeconomic \ status_i + e_i \ adolescent + b_3 \ medium-upper socioeconomic \ status_i + e_i \ adolescent + b_3 \ medium-upper socioeconomic \ status_i + e_i \ adolescent + b_3 \ medium-upper socioeconomic \ status_i + e_i \ adolescent + b_3 \ medium-upper socioeconomic \ status_i + e_i \ adolescent + b_3 \ medium-upper socioeconomic \ status_i + e_i \ adolescent + b_3 \ medium-upper socioeconomic \ status_i + e_i \ adolescent + b_3 \ medium-upper socioeconomic \ status_i + e_i \ adolescent + b_3 \ medium-upper socioeconomic \ status_i + e_i \ adolescent + b_3 \ medium-upper socioeconomic \ status_i + e_i \ adolescent + b_3 \ medium-upper socioeconomic \ status_i + e_i \ adolescent + b_3 \ medium-upper socioeconomic \ status_i + e_i \ adolescent + b_3 \ medium-upper socioeconomic \ status_i + e_i \ adolescent + b_3 \ medium-upper socioeconomic \ status_i + e_i \ adolescent + b_3 \ medium-upper socioeconomic \ status_i + e_i \ adolescent + b_3 \ medium-upper socioeconomic \ status_i + e_i \ adolescent + b_3 \ medium-upper socioeconomic \ status_i + e_i \ adolescent + b_3 \ medium-upper socioeconomic \ status_i + e_i \ adolescent + b_3 \ medium-upper socioeconomic \ status_i + e_i \ adolescent + b_3 \ medium-upper socioeconomic \ status_i + e_i \ adolescent + b_3 \ medium-upper socioeconomic \ status_i + e_i \ adolescent + b_3 \ medium-upper socioeconomic \ status_i + e_i \ adolescent + b_3 \ medium-upper socioeconomic \ status_i + e_i \ adolescent + b_3 \ medium-upper socioeconomic \ status_i + e_i \ adolescent + b_3 \ medium-upper socioeconomic \ status_i + e_i \ adolescent + b_3 \ medium-upper socioeconomic \ status_i + e_i \ adolescent + b_3 \ medium-upper socioeconomic \ status_i + e_i \ adolescent + b_3 \ medium-upper socioeconomic \ status_i + e_i \ adolescent + b_3 \ medium-upper socioeconomic \ status_i + e_i \ adolescent + b_3 \ medium-upper socioeconomic \ status_i + e_i \ adoles$

Columns 1 to 8: each aggressive act is constructed by the sum of the answer (1 if the answer was 'yes') to each of the different social situations. Columns 9 & 10: summary of the acts grouped into physical (4,6,8) and verbal aggression (1,2,5).

"Medium-upper socioeconomic status" is a dummy variable taking the value of 1 in case of a student of a private school or high school. The coefficient indicates how much more (if the coefficient has positive sign) a student of an upper socioeconomic status justifies an aggressive act than a student of a lower socioeconomic status. Controls also include sex, being adolescent and a constant term.

-values under the coefficients. Standard errors appear in brackets and are robust to heteroscedasticity and clustered in 5 institutions.

Significance of the coefficients: *** p<0.01, ** p<0.05, * p<0.1

4. DISCUSSION

Similarly to previous data recorded in other cultures [36], [42], Uruguayan children and adolescents justified drastic forms of aggression ("killing", "using torture") less than the milder aggressive acts ("stopping somebody from doing something", "being ironical"). Also, there was a higher acceptance of aggression in socially justified situations (for instance: in terms of protection of self or other) than where there was no such justification (communication problems). However, a quite striking difference was found when comparing the Uruguayan adolescents' sample to their counterparts of similar age from other countries: they showed a higher level of acceptance of aggression than did the Spanish, Chinese and Cambodian adolescents. Uruguayan male adolescents showed the highest score for emotional, unplanned and "bloody" aggressive acts (emotional factor) as well as instrumental, planned and "cold" aggression (instrumental factor) compared to adolescents from the above-mentioned countries¹.

Contrary to the prediction that physical aggression would be considered to be more acceptable by children than by adolescents, this study showed that adolescents justified physical and verbal aggression more easily than children did, confirming some differences related to age previously pointed by Toldos [8-9], [46]: adolescents showed a higher justification of aggression against authority and peers, and in the use of violence.

The results confirmed that males had a higher aggressiveness [7], [23], [44] and justified aggression more easily and in a wider range of situations [8-9], [20-21], [36], [47] than females. Bonino & Fraczek [48] also founded a higher approval of all kinds of antisocial behaviours in boys. On one hand,

¹ Alvarado, J Personal Communications, 2011.

in our study, boys justified the most drastic kinds of aggression -using physical aggressive acts- more than girls in all the social situations. On the other, the results of this research differed from previous studies with Spanish university students, in which boys also justified verbal aggression higher than girls [21]. In this sense, no differences between sexes were found for verbal aggressive acts, such as "getting furious", "shouting" or "being ironic". Sex differences may be explained not only by biological factors, but also by social expectations, representations and stereotypes: positive attitudes toward violence (tolerance and frustration) when expressed by males and negative attitudes when by females [47].

In contrast with previous studies, no major differences in the justification of aggression was shown related to the socioeconomic status of children and adolescents. However, some minor but interesting differences appeared in the justification of verbal aggressive acts; for instance, adolescents of medium-upper socioeconomic status scored higher in the acceptance of milder acts such as "threatening" or "being ironical", than other apparently less 'polite' ones, such as "shouting".

To sum up, this study confirmed that sex and age are important variables in the justification of different quality and intensity of aggression. In addition to these psychobiological constraints, social and cultural factors may also influence the socialization of aggression in the course of the individual's development, as well as the dynamics of violence in everyday social life [48-49]. In this context, a limitation of this study could be that the family context was not considered; this would be an important line for future research. Another possible further study could consist in linking the academic and social outcomes e.g. at school and peer acceptance. A second limitation was that potential neurological or psychiatric disorders were not analysed, and in many cases no medical diagnoses had been presented. This issue has been alarming the health authorities in our society, given its prevalence and relationship to behaviour disorders and violence.

More empirical work is also necessary on the validity of alternative measurement in the study of different types of aggression in different cultures and family background, including other age cohorts (e.g. preschoolers), as well as specific sub-populations. For instance, these questions could be addressed in high-risk samples such as people with psychological disorders and criminal delinquents [50-53].

Finally, further research is needed in order to implement adequate comprehensive programs of diagnosis, intervention, prevention and treatment of violence and behaviour disorders in children and adolescents.

5. CONCLUSIONS

• Similarly to the conclusion of the studies in other cultures, Uruguayan children and adolescents showed a lower acceptance of active and drastic forms of aggression than passive and milder forms.

• Unexpectedly, adolescents showed a higher justification of aggression than children, especially related to verbal aggression.

• As expected, boys justified physical aggressive acts more easily than girls, but contrary to previous observations, girls did not score higher than boys in the justification of verbal aggressive acts.

• Unexpectedly, there were no statistically important differences in the justification of physical and verbal aggressive acts among students from different socioeconomic status.

• Further research is needed to analyse the justification of aggressive acts and the probability of using violence against peers and authority, as well as the relationship between that justification, socialization, and the moral attitudes towards different aggression types. Moreover, it could be relevant to investigate the confluence of the justification of aggression, the above-mentioned variables and the neuropsychological development in regard to language learning, intellectual skills, abstract reasoning, executive functions and self-regulation.

• These findings suggest the need of reducing the adolescents' tendency to justify aggression and to use violence through prevention and intervention programs, and to focus especially on boys.

ACKNOWLEDGEMENTS: The research was conducted as part of the doctoral studies of the senior author at the Psychobiology Department of the Complutense University of Madrid. It was carried out with the support of a scholarship from MAEC (Ministerio de Asuntos Exteriores y de Cooperación or the Ministry of Foreign Affairs and Cooperation, Spanish Government) and AECID (Agencia de Cooperación Internacional para el Desarrollo or the Spanish Agency for International Development Cooperation). A previous report of this research was presented at the XXX CICA, held at Leányfalu (Hungary), 26-29th August 2010. The authors acknowledge the invaluable help in the collection of the data by the staff of several public and private schools from Montevideo (Uruguay), who preferred to remain anonymous.

6. REFERENCES

[1] Andreu J, Ramírez J, Raine A. Un modelo dicotómico de la agresión: valoración mediante dos autoinformes (CAMA y RPQ). Psicopatología Clínica, Legal y Forense 2006; 6: 25-42.

[2] Ramírez J. Hormones and aggression in childhood and adolescence. Aggression and Violent Behavior 2003; 8 (6): 621-644.

[3] O'Connor D, Archer J, Wu F. Measuring aggression: Self-reports, partner reports, and responses to provoking scenarios. Aggressive Behavior 2002; 27 (2): 79-101.

[4] Archer J. Sex differences in aggression between heterosexual partners: a meta-analytic review. Psychological Bulletin 2000; 126 (5): 651-680.

[5] Quetelet A. Sur l' homme et le développement de ses facultés ou Essai de Physique Social. Paris: Bachelier 1835.

[6] Wilson R, Moore N. The role of sexually-oriented stimuli in advertising: theory and literature review In: William L. Wilkie Ed. Advances in Consumer Research, Volumen 06, Ann Abor: Association for Consumer Research 1979; pp. 55-61.

[7] Björkqvist K, Lagerspetz K, Kaukiainen A. Do girls manipulate and boys fight? Developmental trends in regard to direct and indirect aggression. Aggressive Behavior 1992; 18: 117-127.

[8] Toldos M. Adolescencia, Violencia y Género. Madrid: Publicaciones Universidad Complutense de Madrid 2005.

[9] Toldos M. Sex and age differences in self- estimated physical, verbal and indirect aggression in Spanish adolescents. Aggressive Behavior 2005; 31: 12-2.

[10] Loeber R. The stability of antisocial and delinquent child behaviour. A review. Child Development 1982; 53 (6): 1431-1446.

[11] Lindeman M, Harakka T, Keltikangas L. Age and gender differences in adolescents' reactions to conflict situations: Aggression, prosociality, and withdrawal Journal of Youth and Adolescence 1997; 26 (3): 339-351.

[12] Österman K, Björkqvist K, Lagerspetz K, Kaukiainen A, Landau S, Frączek A, Caprara G. Crosscultural evidence of female indirect aggression. Aggressive Behavior 1998; 24 (1): 1-8.

[13] Lagerspetz K, Björkqvist K, Björkqvist H, Lundman H. Moral approval of aggression and sex role identity in officer trainees, conscientious objectors to military service, and in a female reference group. Aggressive Behavior 1988; 14: 303-313.

[14] Bettencourt B, Miller N. Gender differences in aggression as a function of provocation: A metaanalysis. Psychological Bulletin 1996; 119 (3): 422-447.

[15] Knight G, Fabes R, Higgins D'Concerns about Drawing Causal Inferences from Meta-Analyses: An Example in the Study of Gender Differences in Aggression. Psychological Bulletin 1996; 119: 410-421.

[16] Archer J, Parker S. Social representation of aggression in children. Aggressive Behavior 1994; 20: 101-114.

[17] Campbell A, Muncer S. Models of anger and aggression in the social talk of women and men. Journal of the Theory of Social Behavior 1987; 17: 489-512.

[18] Astin S, Redston P, Campbell A. Sex differences in social representations of aggression: Men justify, woman excuse? Aggressive Behavior 2003; 2: 101-114.

[19] Harris M. Effects of sex of aggressor, sex of target, and relationship on evaluations of physical aggression. Journal of Interpersonal Violence 1991; 6: 174-186.

[20] Ramírez J. Similarities in attitudes toward interpersonal aggression in Finland, Poland, and Spain. Journal of Social Psychology 1991; 13: 737-739.

[21] Ramírez J. Acceptability of aggression in four Spanish regions and a comparison with other European countries, Aggressive Behaviour 1993; 19: 185-197.

[22] Ramírez J, Andreu J, Fujihara T. Cultural and sex differences in aggression: a comparison between Japanese and Spanish students using two different inventories. Aggressive Behavior 2001; 27: 313-322.

[23] Owens L. Stics and stones and sugar and spice: girls and boys aggression in schools. Australian Journal of Guidance and Cousenlling 1996; 6: 45-55.

[24] Ramírez J. Moral approval of aggressive acts by urban students: a cross-national study of four continents. In: Ramírez J, Richardson D Eds. Cross-cultural Approaches to Aggression and Reconciliation. Huntington: Nova Science Publishers 2001; pp. 61-71.

[25] Schober G, Björqvist K, Somppi S. Identifying a new subcategory of aggression: sex differences in direct non verbal aggression. Journal of Aggression, Conflict and Peace Research 2009; 1 (3): 58-70.

[26] Forrest S, Eatough V, Shevlin M. Measuring adult and indirect aggression: the development and psychometric assessment if the indirect aggression scales. Aggressive Berhavior 2005; 31 (1): 84-97.

[27] Green L, Richardson D, Lago T. How do friendship, indirect and direct aggression relate? Aggressive Behavior 1996; 22 (2): 81-86.

[28] Richardson D, Green L. Social sanction and threat explanations of gender effects on direct and indirect aggression. Aggressive Behavior 1999; 25(6): 425-434.

[29] OECD (2010). Latin American Economic Outlook 2010. Available from http://www.latameconomy.org/en/outlook/ retrieved: (Feb, 2011).

[30] De Armas, G (2008). Sustentabilidad social. Estrategia Nacional para la Infancia y la Adolescencia
2010-2030. Consejo Nacional de Políticas Sociales. Comité de coordinación estratégica de infancia y adolescencia, Montevideo. Available from: www.enia.org.uy;
http://www.enia.org.uy/pdf/Sustentabilidad%20SOCIAL.pdf retrieved: (Feb, 2011).

[31] Instituto Nacional de Estadística INE (2009). Available from http://www.ine.gub.uy/biblioteca/uruguayencifras2009/02%20Poblaci%F3n.pdf retrieved: (May, 2010).

[32] Ramírez J, Folgado L. Attitudes toward aggression in four Spanish regions. III European ISRA, Parma 1985.

[33] Lagerspetz K, Westman M. Moral approval of aggressive acts: A preliminary investigation. Aggressive Behavior 1980; 6: 119-130.

[34] Fares N, Reyes I, Halty L, Ramírez J. Cultural and sex differences in aggression: comparison between university students from different countries living in Spain, using CAMA and RPQ questionnaires. 28Th CICA on Attitudes toward Conflict and Aggression, Bodrum 2009.

[35] Fares N, Lozano F, Cabrera J, Salas F, Ramírez J. Justification of interpersonal aggression in Uruguayan children and high school students from different socio-economic strata, measured by CAMA and RPQ questionnaires. In: B.A. Szegál Ed. Conflict and Aggression in a Society in Transition, Leányfalu 2010; pp. 11-12.

[36] Ramírez J, Andreu J, Fujihara T. Cultural and sex differences in aggression: A comparison between Japanese and Spanish students using two different inventories. Aggressive Behavior 2001; 27 (4): 313-322.

[37] Musazadeh Z. La agresión y su justificación: Estudio comparado de estudiantes iraníes y españoles. Ph. D. Thesis, Universidad Complutense de Madrid 1999.

[38] Fujihara T, Kohyama T, Andreu J, Ramírez J. Justification of interpersonal aggression in Japanese, American and Spanish students. Aggressive Behavior 1999; 25: 185-195.

[39] Fraçzek A. Moral approval of aggressive acts-Polish Finnish comparative study. Journal of Cross Cultural Psychology 1985; 16: 41-54.

[40] Fraçzek A, Ramirez J, Torchalska B. Attitudes toward interpersonal aggression. In: Multidisciplinary approach to conflict and appeasement in animals and men. Le Moli F. Ed. Istituto di Zoologia, Parma 1987; pp. 187.

[41] Ramírez J. Comparison of the degree to which aggression is acceptable in four Spanish regions. 7Th Biennial Meeting of ISRA, Chicago 1986.

[42] Ramírez J. Justification of Aggression in several Asian and European Countries with different Religious and Cultural Background. International Journal of Behavioral Development 2007; 31 (1): 9-15.

[43] Berkowitz L. Agresión. Causas, consecuencias y control. Bilbao:Desclée de Brouwer 1996.

[44] Björkvist K. Sex differences in physical, verbal and indirect aggression: a review of recent research. Sex Roles 1994; 30: 177-188.

[45] Parrott D, Giancola P. Addressing The criterion problem in the assessment of aggressive behavior: Development of a new taxonomic system. Aggression and Violent Behaviour 2007; 12 (3) pp. 280-299.

[46] Toldos M. Effects of sex and status of target and aggressor on adolescents' justification of aggression In: Österman K, Björkqvist K Eds. Contemporary Research on Aggression. Finland: Vasa:Äbo Academy University 2006; pp. 64-68.

[47] Ramírez J. The Usefulness of Categorizing Aggression according its Function, International Social Science Journal 2010; 61: 65-74.

[48] Bonino S, Fraczek A. Antisocial behaviour and attitudes toward it in Italian and Polish adolescents.12Th Biennial Meeting of ISRA, Strasbourg 1996.

[49] Fraczek A. Violence and aggression in children and youth: A socio-psychological perspective. European Review 1996; 4:75-90.

[50] Ramírez J. Some dichotomous classifications of aggression according to its function. Journal of Organisational Transformation and Social Change 2009; 6 (2): 85-101.

[51] Ramírez J, Millana L, Toldos M, Bonniot M, Cabanac M. The pleasure of being aggressive in male incarcerated criminals. The Open Criminology Journal 2009; 2 (2): 1-9.

[52] Millana L, Cabanac M. Toldos M, Bonniot M, Ramírez J. Placer asociado con la conducta agresiva en una muestra de reclusos españoles en prisión preventiva. Psicopatología Clínica, Legal y Forense 2006; 5: 119-132.

[53] Cabanac M, Ramírez J, Millana L, Toldos M, Bonniot M. The Pleasure of Aggressiveness Among Inmates in Preventive and Long-Term Detention. The Open Criminology Journal 2008; 1 (2): 19-26.

APPENDIX: CAMA								
(Questionnaire on Moral Attitudes toward Aggression)								
© J. Martin R	amirez (1985)							
List of situations	List of aggressive acts							
1. IN SELF-DEFENSE	1. BEING IRONICAL							
2. TO PROTECT ANOTHER PERSON	2. THREATENING							
3. WHEN COMMUNICATION	3. STOPPING SOMEBODY							
BREAKS DOWN	FROM DOING SOMETHING							
4. WHEN ANGRY	4. USING TORTURE							
5. TO PROTECT ONE'S PROPERTY	5. SHOUTING ANGRILY							
6. AS PUNISHMENT	6. HITTING							
	7. GETTING FURIOUS							
	8. KILLING							